

# **An Introduction**



### Contents

- Overview of Horizon
- Easy test "Just 4 clicks to a test report"
- Consolidated test reports
- Solving problems on line support
- Selling Model
- Flexibility in connection options
- Hardware Requirements
- Competition
- Launch Plan
- Practical Use of software

## Can Horizon

Q. Is Horizon easy to use? YES

- Q. Is Horizon XP and or Vista compatible? YES
- Q. Can I set up Pass\Fail limits? YES
- Q. Is there embedded traceability of results? YES
- Q. Can I operate all my machines from one PC? **YES**
- Q. Is Horizon network compatible? **YES**
- Q. Can Horizon communicate with my ERP system? **YES**
- Q. How quick to test and report? **4 mouse clicks**
- Q. Can I develop my own test methods? YES or will I be required to pay more? NO
- Q. Can I replace my existing TO software with Horizon? **YES**



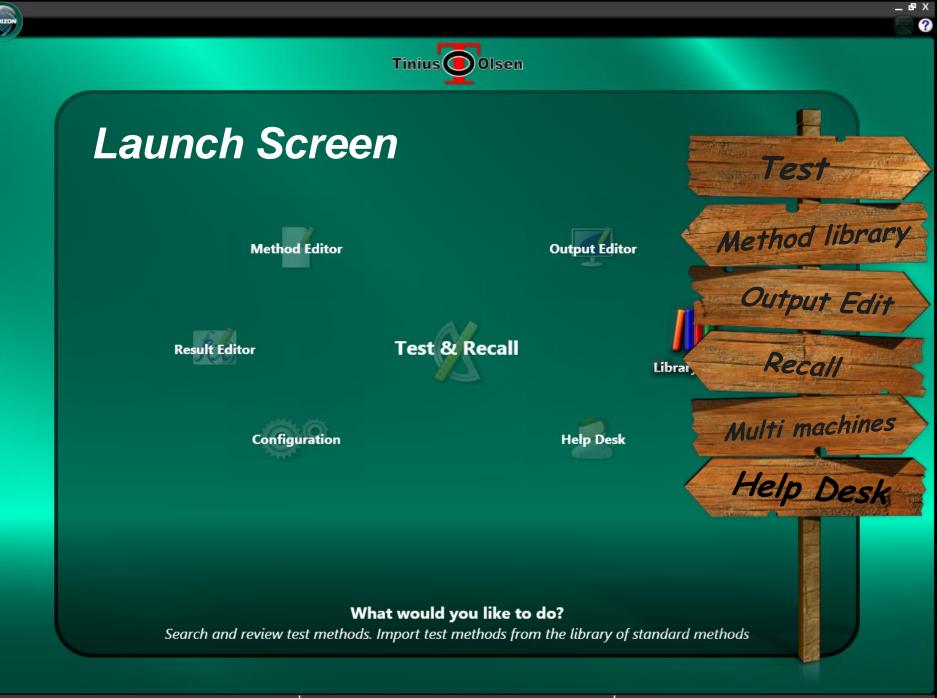
## Can Horizon

- Q. Is there on line support? **YES**
- Q. Are there built in Tutorials to support operator training?
- Q. Does Horizon use a centralised data base? **YES**
- Q. What is the data base structure **SQL Express 2005**
- Q. Can I have a graph not locked to zero i.e. 4 quadrant? **YES**
- Q. Can I save in PDF and or Microsoft XPS? YES
- Q. Can I have multiple extensometers and gauge lengths for one test **YES**



## Overview

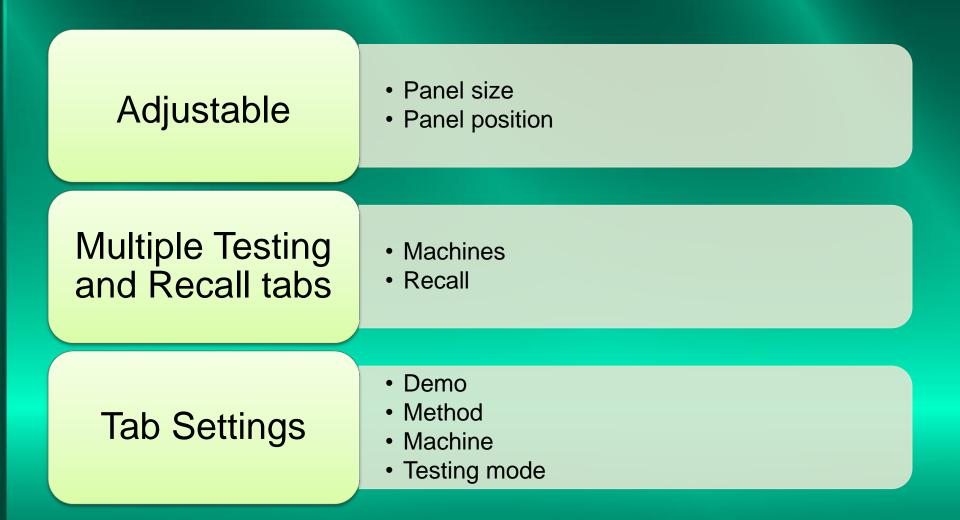




## **User Interface Overview**

Attempt to flatten and consolidate	<ul><li>Navigator had multiple tabs</li><li>QMAT had multiple separate programs</li></ul>
Common grid for editor pages	<ul><li>Easier to learn</li><li>Same functionality throughout</li></ul>
Ultimate menu for overall functions in a given area	<ul> <li>Intro page</li> <li>Different functions for each major section</li> <li>Microsoft Standard</li> </ul>
Multiple reports, graphs, exports, imports	Complete flexibility

### **Testing & Recall**



HORIZON		(D)												_ # ×
	Test & Rec	all 🛛 🥻 Me	thod Editor	Outp	ut Editor 🛛 🖡	Result Editor	Library Tools	Configuration	Help Des	k				
		Met	hod	Sou	rce 🗖	Parameters	Ent		ata	Control Sugments	Control	Output Selection		
		🖄 Ove	rview	🗤 💞 Sele	ection	Parameters		ines Ir		gments	🗰 🗹 Options	Selection		
Selected Met	hod: Demons	tration basic t	ensile							Lo	ad 🦨 Save	Save As	🎦 New	X Delet
<u> </u>			27/			<u>~</u>	<u></u>	<b>γ</b> +⊚						
New	Insert Before	Insert After	Cut	Сору	Paste Curren	t Paste Before	Paste After	Delete Expan	d All					
Source #	Source	Check Zero	Zero Pero	entage   f	Remove Instru	ment   Remove	Source   Remo	ove Value   Remov	ve U	move Type				
1 💽	Force		0	I					A					
2 💽	Position		0	I				//						
3 💽	Strain		0	I.										

*Common "Grid" functionality Windows Vista Graphics* 

- Load, Save, Save As, Delete
- Scalable to users preference

														_ # X
Test & Recall		thod Edi	tor Ou	tput Editor	Result Edito	r Library Tool			p Desk					< ?
Tinius	Me. Over	hod riew	S 🐯	ource election	Parame	ters 📰 I	Entries	Data Importing	, 📫	Control Segments	Control	Output Selection	1	
Launch Page	on basic te	en ile								📴 Lo	ad 🖌 Save	Save As	1 New	X Delete
Unlock Security	2			-	i 🤟		X	+@	-0					
Startup Wizard	ert After	Cut	Сору	Paste Cu	rrent Paste Be	fore Paste After	r Delete I	xpand All	Collapse All					
💯 Feedback	eck Zero	Z :ro P	ercentage	Remove In	strument   Ren	ove Source   Re	move Value   R	emove Units	Rem	iove Type	I			
👩 Translate Form		þ			)	1	1							
Introduction Page		0			]	l.	I.		1					
Help About Exit		0			)	I.								

#### "Ultimate menu"

- Functionally context sensitive

	_ # X
HORIZON	Test & Recall Method Editor Result Editor Library Tools Configuration Help Desk
Test & Recall Method Editor	
Outru	Output Overview     Image: Data     Image: Data     Image: Data
Outpu Overv	Selected Output: Demonstration basic tensile
Selected Output: Demonstration basic tensile	Overview History
	/sections to view
	🗹 Live Data 🗹 Limits 🗹 Graphing 🗹 Reporting 🗹 Data Exporting
	Output Information
	Name Demonstration basic
	tensile
	Notes
	Created         12 December 2008 10:46           ID         9
	Revision 8
	Deteted No
	Live Data
	Order # Source Label Units Format Type Format
	1         Force         Force         N         Automatic           2         Position         mm         Automatic         Image: Control of the second s
	2     Position     Position     mm     Automatic       3     Strain From     Strain (Pos) %     Automatic
	Position Source of a Adomatic
	4 Time Time sec Automatic
	Graph #1
	Graph Information
	Name Force v Elongation
	Main Graph Yes
Mouse over the icons below for a description of each section. C	Grid Type 10×10
	Display minor lines on screen No
	Display minor lines on report Yes
	Fixed Four Quadrant No
	Axis Thickness 1
	Axis Color Black Major Line Thickness 0.5
	Major Line Tincaness 0.3 Major Line Color Gray
	MinortineThickness 0.25
	Minor Line Color Silver
	Y-Axis
	Unit Type Label Range Low Rescale Range Low Range High Rescale Range High Format Type Format
	Force 0 N No 100 N No Automatic
	X-Axis
	Output Notes
	Tinius Olsen Horizon Software

#### "Overviews"

- Summary of function set up at a glance
- History review
- Revert and restoration of settings

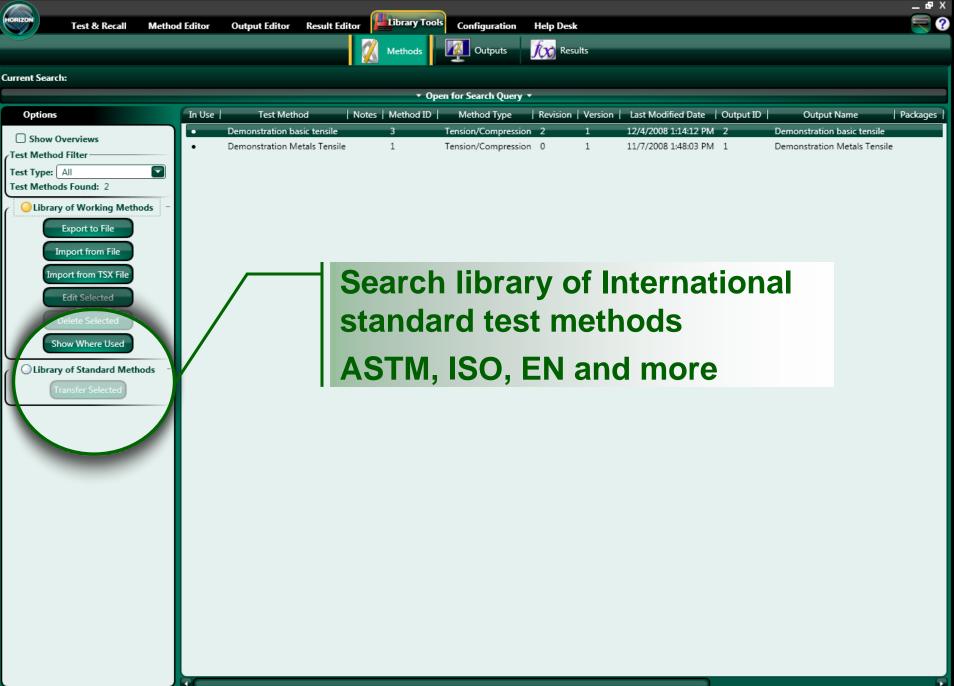


#### What would you like to do?

Search and review test methods. Import test methods from the library of standard methods

# Library Tools

Standards Library	Search and Transfer
Import/Transfer to working methods	<ul> <li>Automatic transfer of company heading information</li> <li>Result definition conflict validation</li> <li>Editable library methods (after being transferred)</li> </ul>
Delete Methods, Outputs, and Results	<ul> <li>Centralized area for deleting software constructs</li> </ul>
At a glance information	<ul><li>Overviews</li><li>In - use</li></ul>

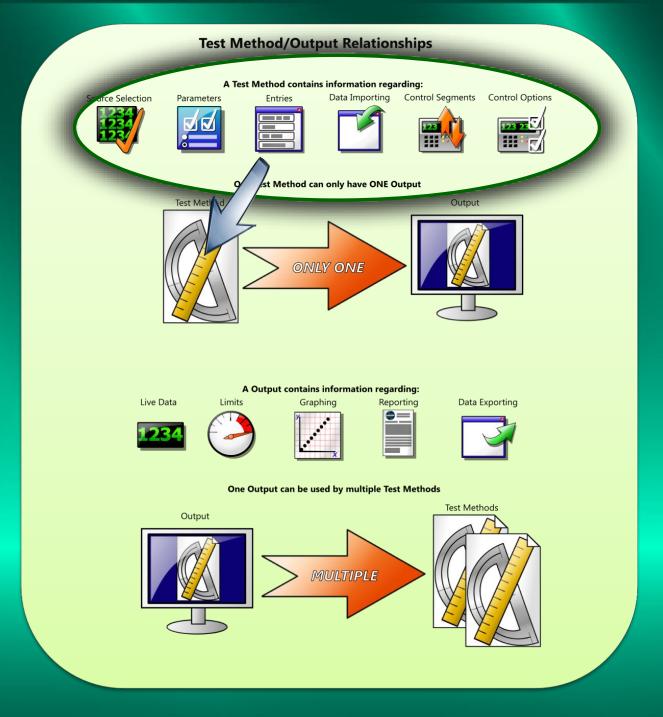


### Method and Output

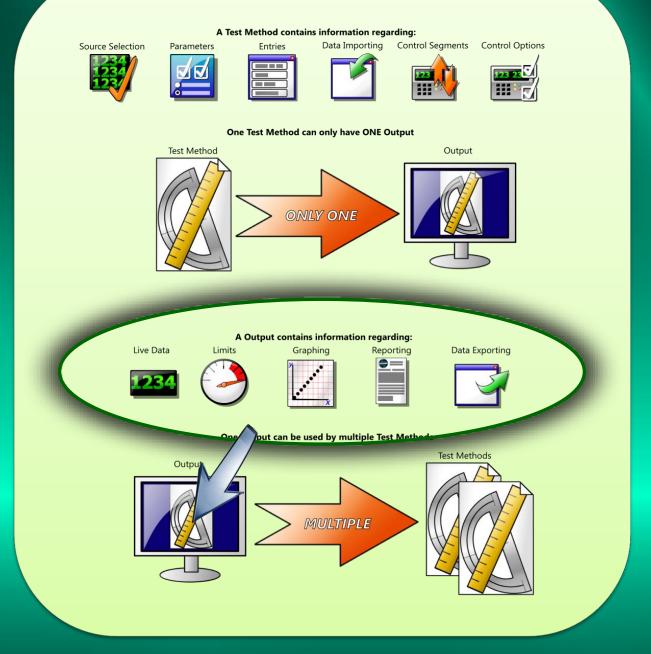
Each method must have an output

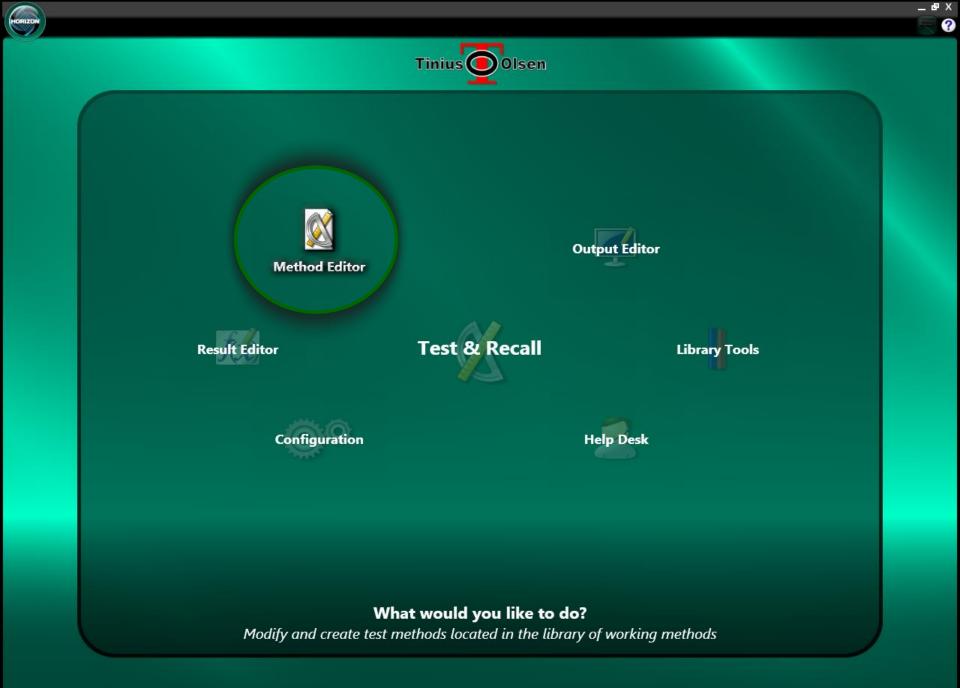
An output can be standalone which will provide eventual "cross-module" reporting functionality

Each method in the standard library will have an output that will transfer with it



#### **Test Method/Output Relationships**





## Method Editor

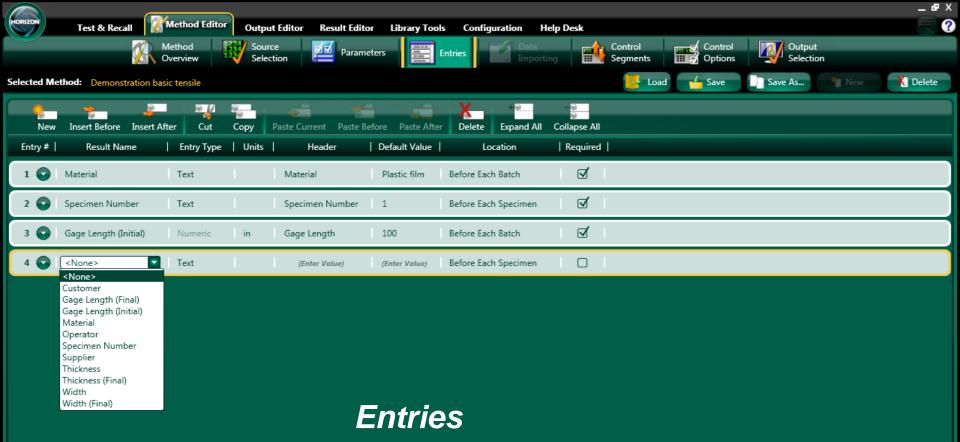
Contains details/settings that must be in place before the start of the test

- Overview
  - History
- Source Selection
- Parameters
- Entries
- Importing
- Control Segments
- Control Options
- Output Selection

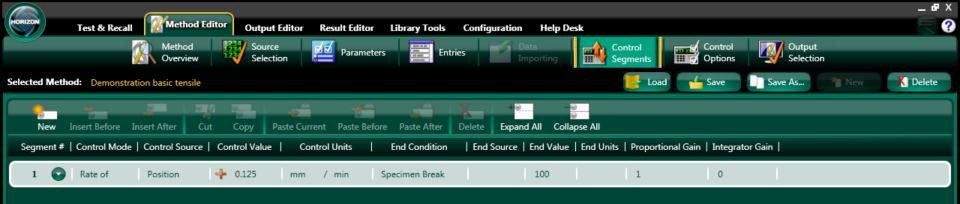
					_										_ & ×
HORIZON	)	Test & Rec	all 🛛 🥻 Met	thod Editor	Outp	out Editor	Result Editor	Library Tools	Configuration	Help Desk					
			Meth Over	nod	Sou Sel	urce	Parameter	s 📰 Ent	ries	)ata	Control Segments	Contro	I Output		
			Ver 🚺	view	💙 Sel	ection				nporting	Segments	Option	s 🔄 🛒 Selection	n	
Selecter	d Meti	hod: Demons	stration basic te	ensile							📴 L	oad 🧲 Save	Save As	粒 New	X Delete
	2	*	2	₽	0	<b>_</b>	*		X +⊚						
	New	Insert Before	Insert After	Cut	Сору	Paste Curre	nt Paste Befor	e Paste After	Delete Expan	d All Collapse	All				
Sour	ce#	Source	Check Zero	Zero Perc	entage	Remove Instr	ument   Remov	e Source   Remo	ve Value   Remo	ve Units	Remove Type				
1	$\bigcirc$	Force		0				l.	l.						
2		Position		0				l.	l.						
3		Strain		0				1	1	I					
4		Stress		0					L.	I					
5	•	Time	1	1				l.	1						

#### Source Selection i.e. data source\input

Test & Recall Method Editor Output Editor Result Editor Library Tools Con	nfiguration Help Desk
Method Source Parameters Entries	Data Control Control Importing Segments Options Selection
Selected Method: Demonstration basic tensile	Load Save As New X Delete
Testing Options	
SHAPE SELECTION	(TEST DIRECTION
<none></none>	<ul> <li>Tensile</li> <li>Compression</li> </ul>
Modulus	
MODULUS OPTIONS Modulus Result: Debug Modulus Modulus Offset Result: Modulus Cutoff Source: < <u>None&gt;</u> Cutoff Value: 0.5 Lock First Calculation LIVE POINTS Source: Start Point (%): 10 Stop Point (%): 20 Range Value: 50	Zero Sturce:       Zero Source:         Load Trigger       Specimen type         Load Trigger       Curve data         POST POINTS       Curve data         Entered Values       Source:         Source:       Start Point (%):         Percent of Yie       Stiffnesss compensation
Curve Storage  Actual Points  Entered Points  Source: <auto> Distribution: Even  Number of Points: 1000  Stiffness Correction Factor</auto>	
Stiffness Correction Factor: 0 Force Source: Force Position Source: Positi	
Tinius Olsen H	orizon Software



- Batch specific
- Test specific



#### **Control Segments**

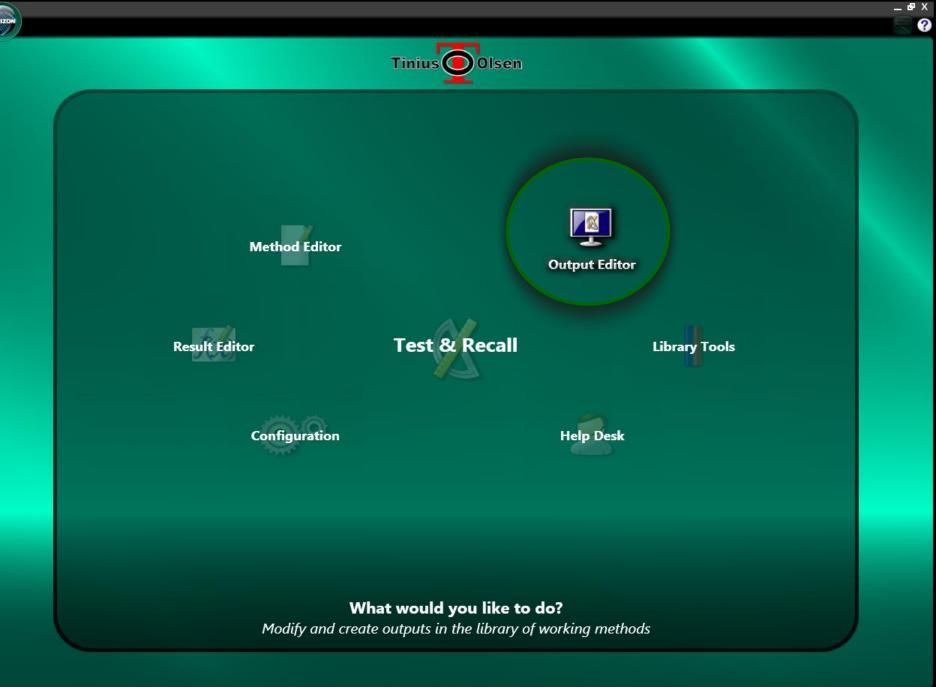
- Test steps – No limit

	_ @ >
Test & Recall Wethod Editor Output Editor Result Editor Library Tools Configuration Help Desk	
Method Overview Selection Parameters Entries Data Importing Segments Control Output Selection	
Selected Method: Demonstration basic tensile Save As 🐂 New	X Delete
Return Crosshead	
CDEFAULT RETURN	
Prompt for Return Crosshead Speed Value: 500 mm 💟 / min	
Segment #   Control Mode   Control Source   Control Value   Control Units   End Condition   End Source   End Value   End Units   Proportional Gain   Integrator Gain	
Rate of Kone> Or (Kone> Or (Kon	
SAFE RETURN	
Threshold Source: Force Threshold Value: 10 N	
Specimen Break	
Default Drop from Peak (%): 75	
THRESHOLD	
Threshold Source: Force Threshold Value: 5 N	

#### **Control Options**

- Post test – xhead return Break detect

																	_ @ X
HORIZON	Test & Reca	ll 🥻 🕅 Met	thod Edi	itor Outpu	ıt Editor	Result Editor	Library To	ools Co	onfiguration	Help D	esk						
<u></u>						_		3		ine p e							
		Meth Over		Sour		Parameter	rs 📰	Entries	Dat Im		- <b></b>	Control Segments		Control Options	Outpu Selecti		
			VICW						1 1 1		*** 🗸	Jeginents		Options	Jelecu		
Selected M	Method: Demonst	ration basic te	ensile									📴 Lo	oad 🚽	Save	Save As	New 1	X Delete
Selec	t Output																
I		1 A														Save	
Output:	Demonstration bas	sic tensile														Save	e As Edit
Draw	iew Output: Demo	notration bac	is topsile														
Frev	iew Output: Demo	onstration das	ic tensile														
Output	Information																🔛
						Name		Demons	tration basic								
								tensile									
						Notes											
						Created		04 Dece	mber 2008 13:	37							
						ID		6									
						Revision		5									
						Deleted		No									
Live	Data										<u>^</u>	4			-4:		
											JU	IDU	ID	ele	ction		
Order #	# Source	Label		Format Type	e Format												
1	Force	Force	N	Automatic													
2	Position	Position	mm	Automatic								Out	out	SH	mmary	/	
3	Strain From Position	Strain (Pos	s) %	Automatic										••••	···· ,		
	Time	Time	sec	Automatic													
-		nine	Sec	Automatic													
Gra	ph #1																
Graph 1	Information																
<u> </u>						Name			Force	/ Elongati	on						
						Main Graph			Yes								
						Grid Type			10 x 10	)							
						Display minor lin	nes on scree	n	No								
						Display minor lin	nes on repor	t	Yes								
						Fixed Four Quad	Irant		No								
						Axis Thickness			1								
						Axis Color			Black								
						Major Line Thick	iness		0.5								
						Major Line Color	r		Gray								
						MinorLineThickn	ness		0.25								
						Minor Line Color	r		Silver								
Y-Axis																	
Unit Ty	pe Label Range L	ow Rescale	Range L	ow Range H	ligh Reso	ale Range High	Format Typ	pe Forma	t								
Force	0 N	No		100 N	No		Automatic										
X-Axis																	
Unit Ty	voe Label Range I	ow Rescale	Range I	ow Range H	liah Reso	ale Range High	Format Tv	pe Forma	t								



### **Output Editor**

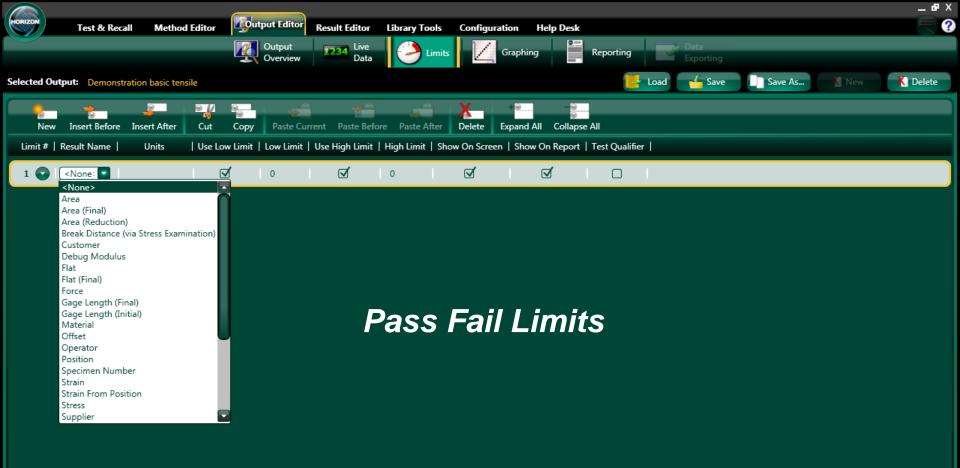
Contains details/settings that must be in place after the start of the test

- Overview
  - History
- Live Data (UTM Only)
- Limits
- Reporting
- Graphing (UTM Only)
- Exporting

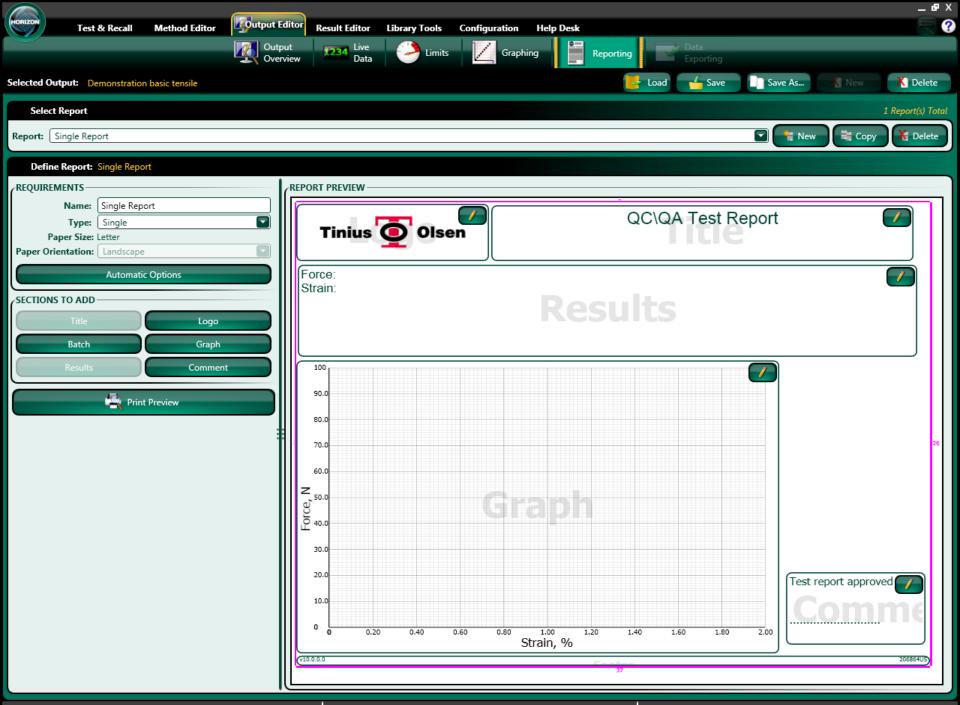
HORIZON														— & ×
HORIZON	Test & Recall	Method Ed	litor 💯ut	put Editor Re	sult Editor	Library Tools	Configuration	Help Desk						2 🖉
				Output Overview	284 Live	Limits	Graphi	ng	Reporting	Data				
			3	Overview	Data		Ciupin		neponing	Ехро				
Selected Out	t <b>put:</b> Demonstrati	ion basic tensile								Load	Save	Save As	X New	X Delete
	*	2		<u>_</u>	*		X							
New	Insert Before I	nsert After	Cut Copy	Paste Current	Paste Before	e Paste After	Delete							
Order #	Source	1	abel   Ur	nits   Format	Type   Form	nat								
1	Force	Forc	e N	Automa	tic									
2	Position	Posit	tion mn	n Automa	tic									
3	Strain From Posit	ion Strai	in (Pos) %	Automa	tic									
4	Time	Time	e sec	: Automa	tic									

#### Live data

On screen live data during test



Test & Recall Method Editor Result Editor Result Editor Library Tools Configuration Help Desk
Output Overview Data Data Coverview Limits Limits Craphing Reporting Exporting
Selected Output: Demonstration basic tensile
Select Graph 1 Graph(s) Tot
Graph: Force v Elongation 💽 🝢 New 🖉 Copy 🚺 Delete
Define Graph: Force v Elongation
REQUIREMENTS GRAPH OPTIONS
Name: Force v Elongation           Image: Main Graph         Image: Graph Lines
GRAPH PREVIEW
100 Unit Type: Force Range High
so.0 Units: N Range Low: 0 Rescale Range Low
80.0 Label: Format: Automatic
70.0 60.0
Z 500 U 400 U 400 U A AXIS Change Range Source: <none></none>
30.0 Unit Type: Strain Range High: 2 Rescale Range High
20.0   Units: %   Range Low:   Rescale Range Low     10.0   Label:   Format:   Automatic
Strain, %
(PLOTS-
New Insert Before Insert After Cut Copy Paste Current Paste Before Paste After Delete Expand All Collapse All
Plot #   Y Axis Source   X Axis Source   Color
1 SForce Strain
Graphing output
Tinius Olsen Horizon Software







#### **Configuration Introduction Page**

Mouse over the icons below for a description of each section. Click a button in the toolbar above or an icon below to navigate to that area.



# Configuration

Preferences	<ul> <li>Application options stored per user</li> </ul>
Security	<ul> <li>Select and manage security model</li> </ul>
Database Setup	<ul> <li>Select and manage database connection</li> </ul>
Machines Setup	Create and manage machines
RS232 Setup	Create and manage RS232 devices
Result Editor	<ul> <li>Create and adjust results for all methods and outputs</li> </ul>
Translations	<ul> <li>Edit translation strings</li> </ul>

"Windows Security Model"	Security
Unrestricted (default)	<ul> <li>One user</li> <li>No restrictions</li> </ul>
Restricted User	<ul> <li>One user</li> <li>Can restrict areas using passwords</li> </ul>
Multiple Users	<ul> <li>Many Users</li> <li>Grouped Based on Permissions</li> <li>Login to software with password</li> </ul>

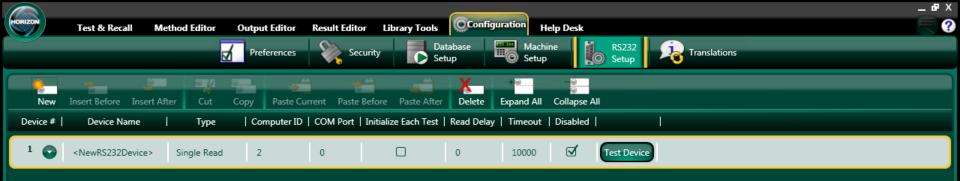
### **Machines Setup**

### Machine management

- Machines displayed for the current computer
- Allows for easy disabling/enabling of machines where necessary

### Machine specific information editing

- Channels
- Calibration (602, 603, MI)
- Speeds and Gains



### Device installation – No limit to number of devices

Larguages     Verden Same     User Market     User M	HORIZON						(Cor-	<b>F</b>				_ & ×
Language       Paras         Vew Fbg Language       UA         Image: Easky       Image: Easky         Image:			Test & Recall	Method Editor	Output Editor	Result Editor L	· · · · ·					2 ?
View       Hage       Language         L       Francis         Deutch       My Added Machine         L       Italiano         L       Italiano         Nederlands       Results         Potka       NAV(5ATION         Nederlands       Results         Potka       NAV(5ATION         View of Stations       NAV(5ATION         View of Stations       NAV(5ATION         Stations       Save         Save       Pothguess         Tubbelshooting       Save         Save       Pothele sets of group:         Colombia       Colombia         Colombia       Exaure         Save of the reex password       Results         Save of the reex password       Results         Save of the reex of set       Results         Pothgues       Information has charged Do you want to save?         Secury       Nothing to save.         Maxing of the of Set       Nothing to save.					Preferences	Security	Setup	Setup	RS232 Setup	Translations		
Esty       Maximum Force         Image: Francis       Maxeo francis         <	Lang	Languages Phrases										
Image: Product of the second of t	View	Flag	Language			USA						
Deutch   Haliano   Holv - 6 Stations   HOV - 6 Stations </th <th></th> <th></th> <th>Èesky</th> <th></th> <th>Maximum F</th> <th>orce</th> <th></th> <th></th> <th></th> <th></th> <th></th> <th></th>			Èesky		Maximum F	orce						
Italiano       Italiano         Itali			Francais		What would	d you like to do?						
Italiano       Italiano         Itali			Deutch		My Added I	Machine			angu	iade opt	tions	
Image: Control of the second of the secon			Italiano		HDV 6 St	ations						
Noticity   Notic			Nederlands		H5KS Me	tals Tensile						
Image: Sepanol   Image			Polska		Results							
□       Lapano         □       Argentina         □       Argentina         □       Bolivia         □       Bolivia         □       Bolivia         □       Bolivia         □       Chile         □       Chile         □       Chile         □       Colombia         □       Cota Rica         □       Cota         □       Cota		÷	Portugues		NAVIGATIO	N						
Argentina   Bolivia   Bolivia   Bolivia   Bolivia   Bolivia   Bolivia   Colombia   Colombia </td <th></th> <td>£</td> <td>Espanol</td> <td></td> <td>Troublesho</td> <td>oting</td> <td></td> <td></td> <td></td> <td></td> <th></th> <td></td>		£	Espanol		Troublesho	oting						
Argentna   Bolivia   Bolivia   Bolivia   Colombia   Colombia   Colombia   Colombia   Colombia   Colombia   Add New User   Colombia   Add New User   enter new name   enter new name   enter new password   Language   Information has changed. Do you want to save?   Security   Guatemala   Mexico   Mexico   Nicagaragua		XX	English		<not assign<="" td=""><td>ned&gt;</td><td></td><td></td><td></td><td></td><th></th><td></td></not>	ned>						
Solivia   Solivia   Stazil   Chile   Chile   Colombia   Colombia   Costa Rica   Enter new name   enter new password   Image			Argentina		Save							
Image: Security   Image: Security <th></th> <td></td> <td>Bolivia</td> <td></td> <td>Profile alrea</td> <td>ady exists.</td> <td></td> <td></td> <td></td> <td></td> <th></th> <td></td>			Bolivia		Profile alrea	ady exists.						
Chile   Colombia   Colombia   Costa Rica   Cuba   enter new name   Cuba   enter new password   Image   Language   Language   Ecuador   Information has changed. Do you want to save?   Security   Guatemala   Nothing to save.   Area or Function   Allow   Notagaragua   Password Set			Brazil		Delete This	Profile						
Colombia   Costa Rica   Cuba   enter new name   enter new password   enter new password   enter new password   language		*	Chile									
Costa Rica   Cuba   Dominica   Language   Language   Language   Language   Information has changed. Do you want to save?   Security   Guatemala   Mexico   Mexico   Mexico   Nicagaragua   Nicagaragua   Password Set			Colombia									
Cuba   Dominica   Ecuador   Ecuador   Information has changed. Do you want to save?   Guatemala   Guatemala   Monduras   Honduras   Mexico   Area or Function   Allow   Password Set		2	Costa Rica		Add New U	ser						
Image: Dominica   Image: Dominica <th></th> <td></td> <td>Cuba</td> <td></td> <td></td> <td></td> <td></td> <td></td> <td></td> <td></td> <th></th> <td></td>			Cuba									
Ecuador   El Salvador   Guatemala   Mexico   Mexico   Nicagaragua     Password Set		-#	Dominica			bassword		_				
El Salvador   Guatemala   Honduras   Mexico   Nicagaragua     Name   Password Set		ö	Ecuador					_				
Guatemala   Honduras   Mexico   Nicagaragua     Nicagaragua     Password Set		•	El Salvador			has changed. Do you	want to save?					
Honduras   Mexico   Nicagaragua     Password Set			Guatemala									
Mexico     Allow       Nicagaragua     Password Set		2-2	Honduras									
Nicagaragua     Password Set		ø	Mexico			letion		$\exists$				
			Nicagaragua			et						
Panama I Uker Name		*	Panama	9				$\neg$				

Options

**Tinius Olsen Horizon Software** 

Add Language Add Phrase



#### **Result Editor Introduction Page**

Mouse over the icons below for a description of each section. Click a button in the toolbar above or an icon below to navigate to that area.



## **Result Editor**

Central Area to view/edit result definitions

Save As from existing result base

**Formula Editor** 

Sources defined here as well

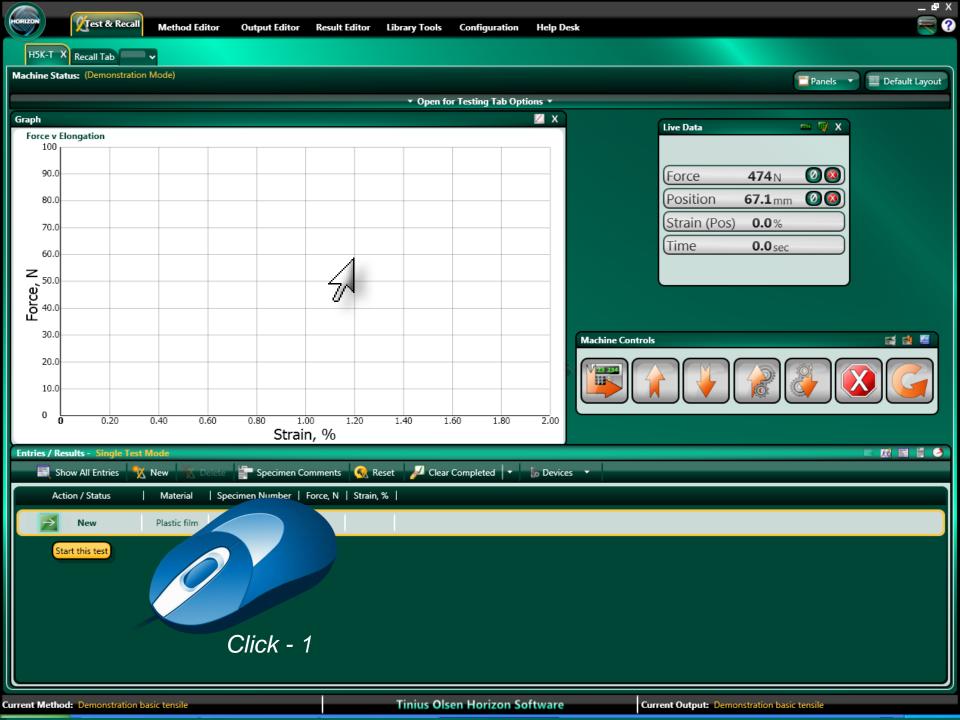
**Eventual Result Wizard** 

HORIZON												
	Test & Recal	Method Edito	or Output Editor	<b>AResult Editor</b>	Library Tools	Configuration	Help Desk					
						<u>JCO</u>						
Selected Re	sult: Stress							Load	🕌 Save	Save As	1 New	X Delete
Base O	ptions											(Result ID: 28)
Location:	Specimen 🔽 🛛	Answer Editable	Result Type: So	ource								
		Built In Formula	Usage Location: So									
			Unit Type: St									
RESULT N	DTES											
Source	Options											
Source	ype: Source	Change At Va	lue: 0									
Mac	hine:	Change At U	nits: psi 🔽									
Channel So	urce:	Change To Sou	rce: <none> 🔽</none>									

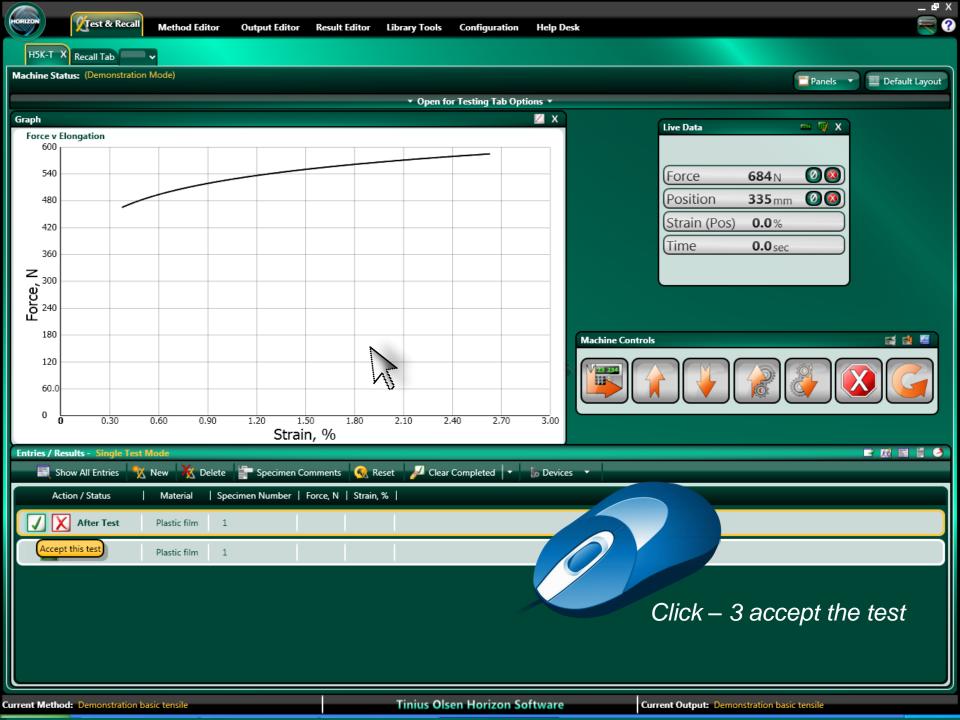
v

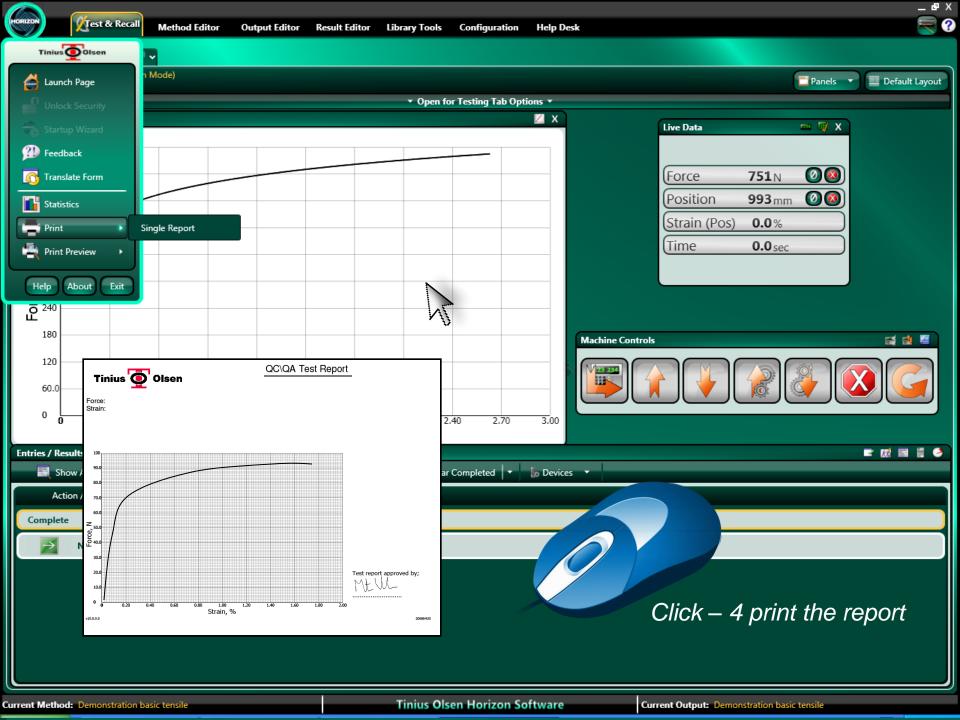
# Easy test just **4 mouse clicks** to a test report

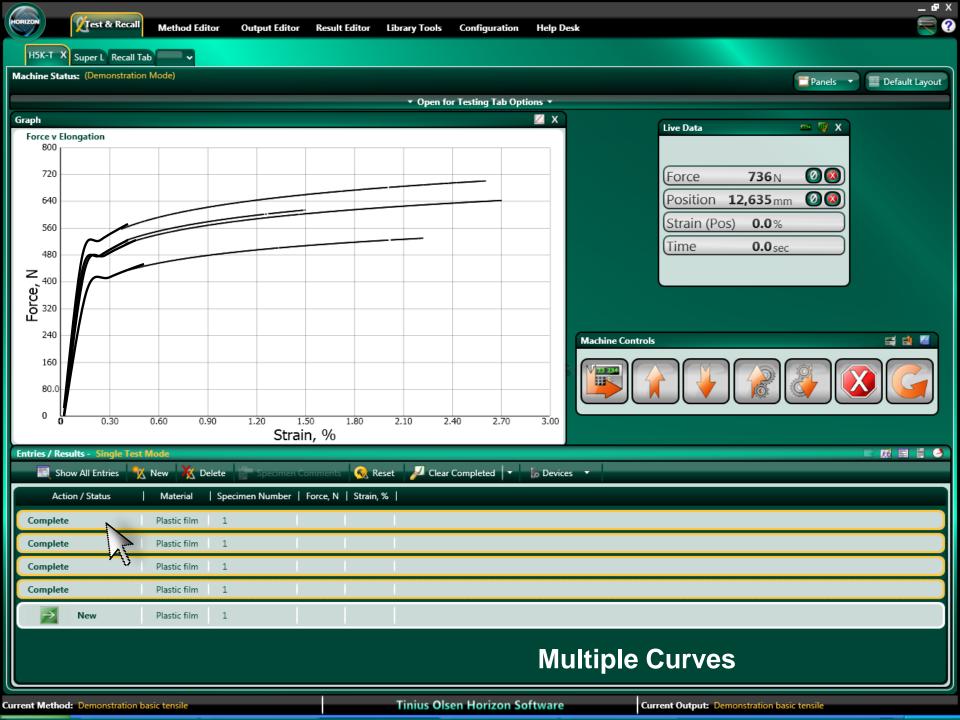






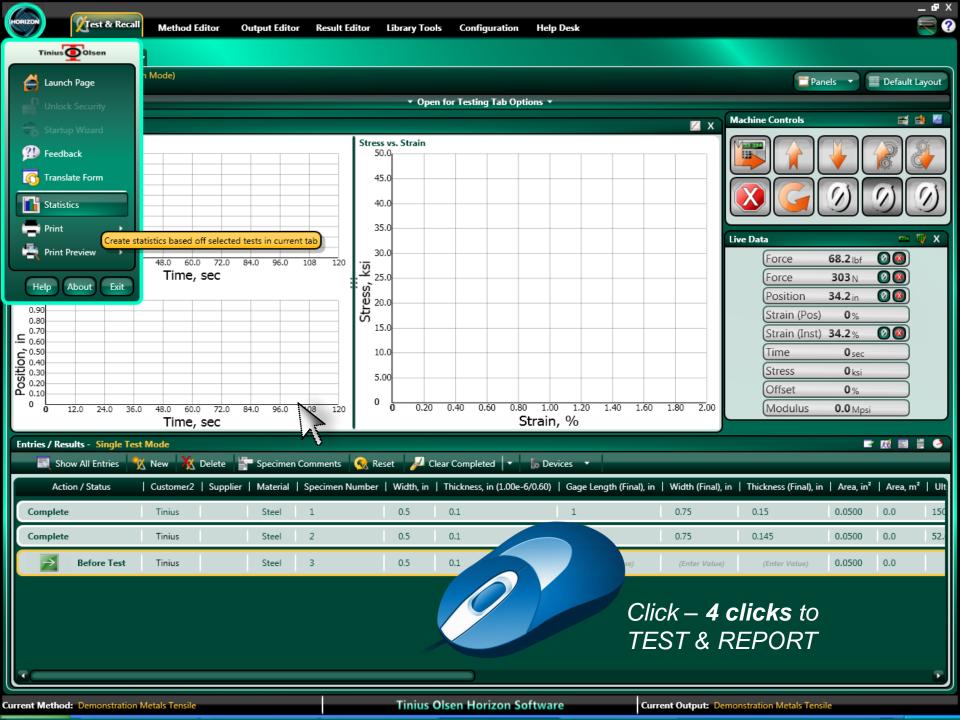




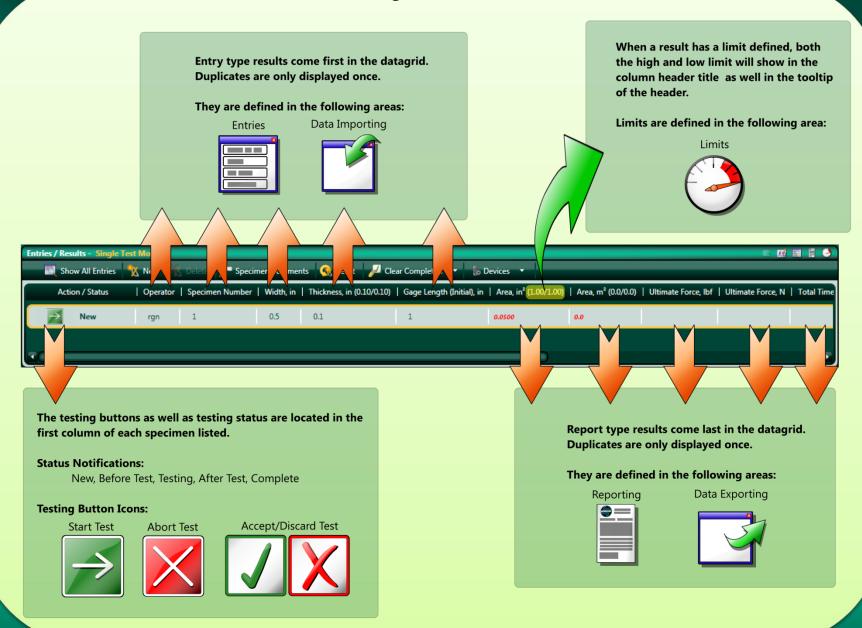


Need a little more sophistication? its still just 4 clicks





#### Entries/Results Datagrid on "Test & Recall" Screen



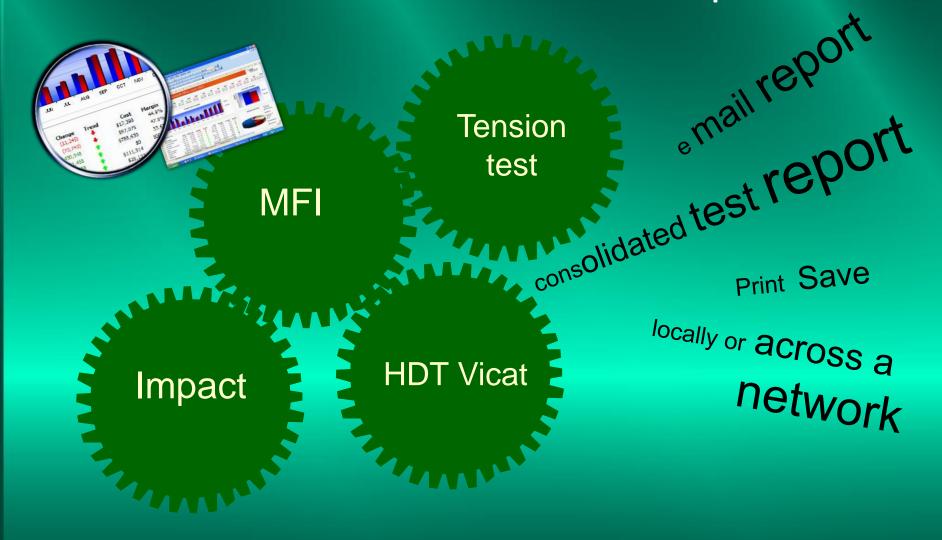
HORIZON Method Editor	Output Editor Result Editor	Library Tools Configuration H	elp Desk	
H5K-T Super L Recall Tab X				Panels 🔻 🧾 Default Laye
		<ul> <li>Open for Recall Tab Options</li> </ul>	•	
Search Options	_			
From: 26/11/2008 26 November 2008 To:	The latest batch in the database	Test type: UTM		
Advanced Options				
Search Results				
Batches found: 12 Maximum number of batches				
Batch # Test Method	Output	Start Date	Specimens	
9 Demonstration basic tensile	Demonstration basic tensile	08 December 2008, 12:56	1	
8 Demonstration basic tensile	Demonstration basic tensile	08 December 2008, 12:49	1	
6 Demonstration basic tensile	Demonstration basic tensile	04 December 2008, 13:40	<u> </u>	
5 Demonstration basic tensile	Demonstration basic tensile	04 December 2008, 13:40	1	
4 Demonstration basic tensile	Demonstration basic tensile	04,December 2008, 13:37	1	
View Selected Output: Demonstration basic tensile	Alts	CCIOA Test Benort OCIOA Test Report Cover Fore:	sport Tet report approved by: 	
Current Method: Demonstration Metals Tensile		Tinius Olsen Horizon Softv		nt Output: NONE

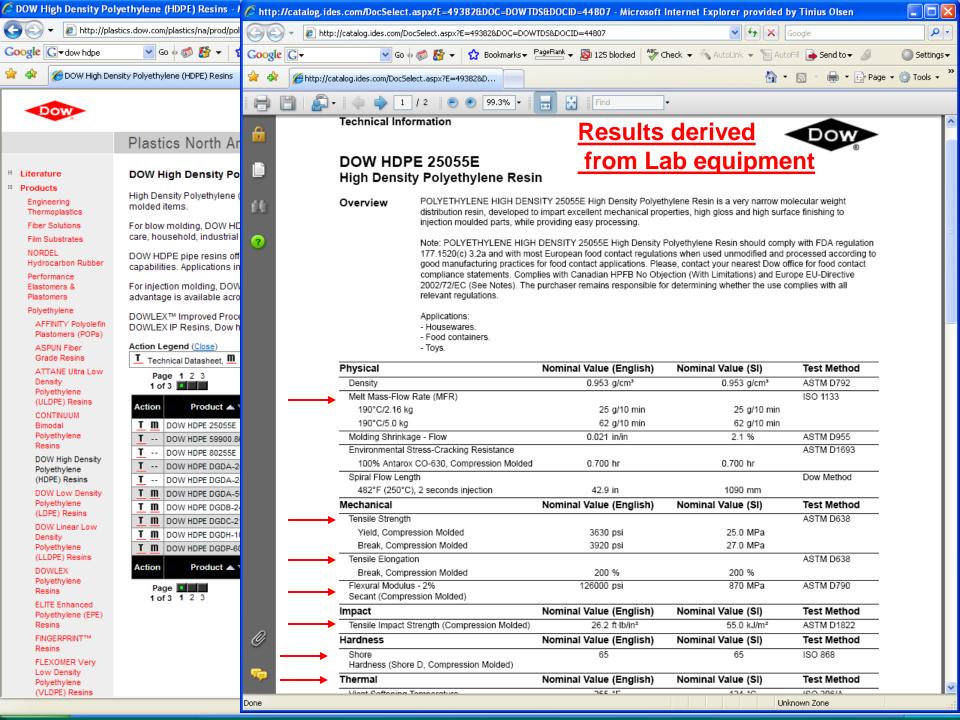
v





### Consolidated test reports All results from the lab in one place







Notcher

Hardness Tester

HDT\Vicat

# Help Desk

Tutorials	<ul> <li>Documents and videos to aid first time users</li> </ul>
Machine Check	<ul> <li>Check basic machine functions</li> <li>Relay order of operation functionality (SpecialRelays)</li> </ul>
Software Key	<ul> <li>Verify contents (saved and currently connected)</li> </ul>



#### Software Key Page

Read the current software functionality or unlock additional features.

Mouse over the icons below for a description of each section. Click a button in the toolbar above or an icon below to navigate to that area.



# **Tutorials**

Accessible via main testing screen

Can be viewed here or in a separate window that can be kept on top of all windows

Will provide documents that can be printed or videos to provide step by step visual aids

Will contain common problem solutions or typical usage scenarios

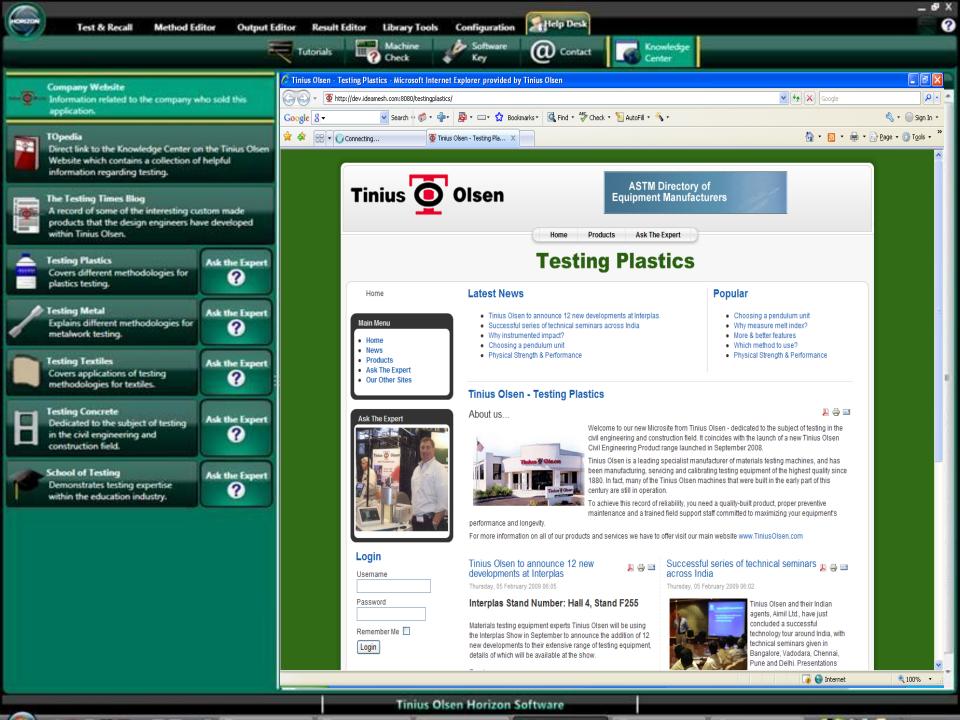


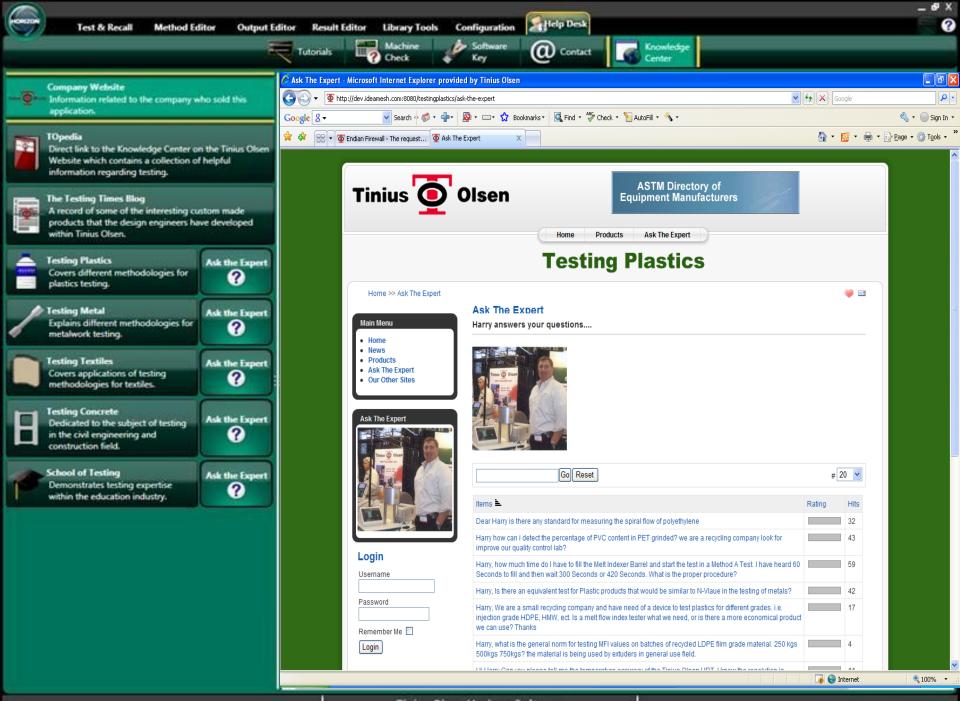
#### Knowledge centre

Read the current software functionality or unlock additional features.

Mouse over the icons below for a description of each section. Click a button in the toolbar above or an icon below to navigate to that area.







#### **Tinius Olsen Horizon Software**



**Tinius Olsen Horizon Software** 

# Help Desk

Locale specific contact information that is updateable

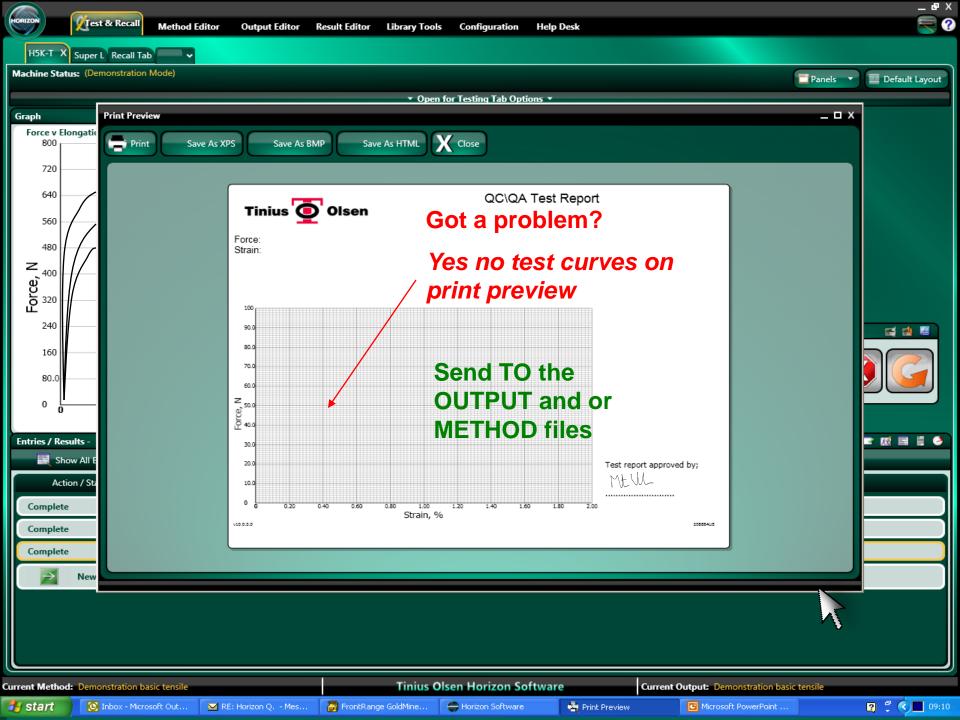
Message log saving and uploading (if active internet connection available)

Feedback or supporting file uploading

FTP Site download instructions for updates

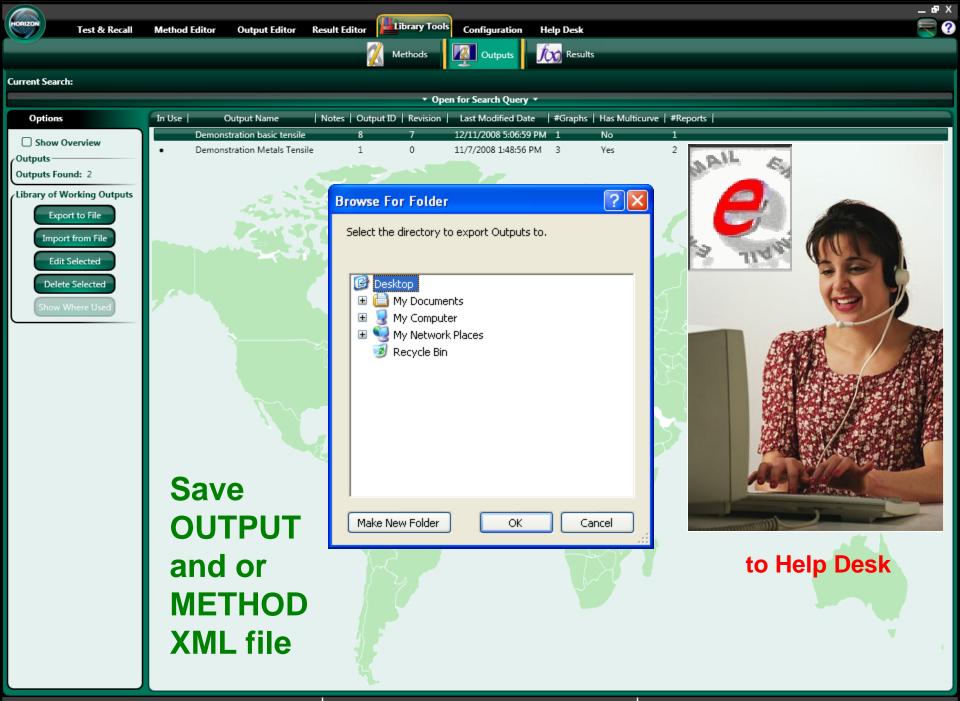
Website (If active Internet connection)

Additional ideas for customer connectivity?



HORIZON			Editor			_ ª 💌
Test & Recall	Method Editor Ou	ntput Editor Result E				
			🕺 Methods	Outputs 000 Res	sults	
Current Search:						
				pen for Search C		
Options		it Name   Notes	i   Output ID   Revision 8 7	1   Last Modifies Lite   #Grap 12/11/2008 5:06:59 PM 1	hs   Has Multicurve   #Reports No 1	
Show Overview		on Metals Tensile	1 0	11/7/2008 1:48:56 PM 3	Yes 2	
Outputs Outputs Found: 2						
Library of Working Outputs						
Export to File						
Import from File						
Edit Selected						
Delete Selected						
Show Where Used						
				llsen Horizon Software		

**Tinius Olsen Horizon Software** 



**Tinius Olsen Horizon Software** 



### Fits with your systems

Fuels your business productivity



Enables confident decision making





"New Era"

# **The Selling Model**



### Horizon selling model

#### Equipment\Hardware

#### Primary Platform \$

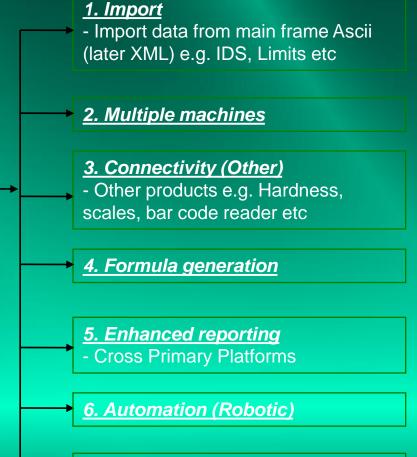
#### <u>Additional Functional Modules</u> (AFM's) \$

#### - Super L

- MTM floor standing
- Horizontal
- MTM bench mounting
- MFI
- Impact
- HDT\Vicat
- Torsion
- Manual input of results e.g. from Stiffness tester



- focused
- Test environment
- Recall
- Regeneration
- Basic statistics
- Exporting (printing, Ascii)
- Edit & creating methods
- Translation
- Security
- Central server capability
- Closed loop control for bench machines
- Help Desk Access
- TO knowledge centre (requires internet connection)



7. Closed loop control



#### <u>PRICING</u>

#### Primary Platforms per machine

- Super L	\$ 5000
- MTM floor standing	\$ 5000
- Horizontal	\$ 5000
- MTM bench mounted	\$ 3250
- MFI	\$ 950
- Impact	\$ 950
- HDT\Vicat \$3250	
- Torsion	\$ 5000
- Manual input of results	\$ 950
TO machine e.g. from	
Stiffness tester	
One Test method library included,	

#### <u>AFM's</u> Import \$750 1. 2. Multiple machines \$ 500 3. Connectivity (Other machines) \$ 2000 4. Formula Generation \$ 500 5. Enhanced Reporting \$ 500 6. Automation (Robotic systems) \$ 3500 7. Closed loop control \$1000

#### Additional Test Method Library sets

- i) Metals \$200
- ii) Plastics \$200

selected\specified on order

- iii) Textiles \$200
- iv) Other additional e.g. Medical, Timber, Rubber, Packaging etc \$ 200

#### Upgrade prices for existing users (Navigator Standard & Plus, Stanpac, QMat, QMat XT)

Primary Platforms per machin	e

- Super L	\$ 2500
- MTM floor Standing	\$ 2500
- Horizontal	\$ 2500
- MTM bench mounted	\$ 1625
- MFI	\$ 475
- Impact	\$ 475
- HDT\Vicat \$ 1625	
- Torsion	\$ 2500
- Manual input of results	\$ 475
TO machine e.g. from	
Stiffness tester	
One Test method library included,	

#### AFM's Import \$750 1. Multiple machines \$ 500 2. 3. Connectivity (Other machines) \$ 2000 4. Formula Generation \$ 500 5. Enhanced Reporting \$ 500 6. Automation (Robotic systems) \$3500 7. Closed loop control \$1000

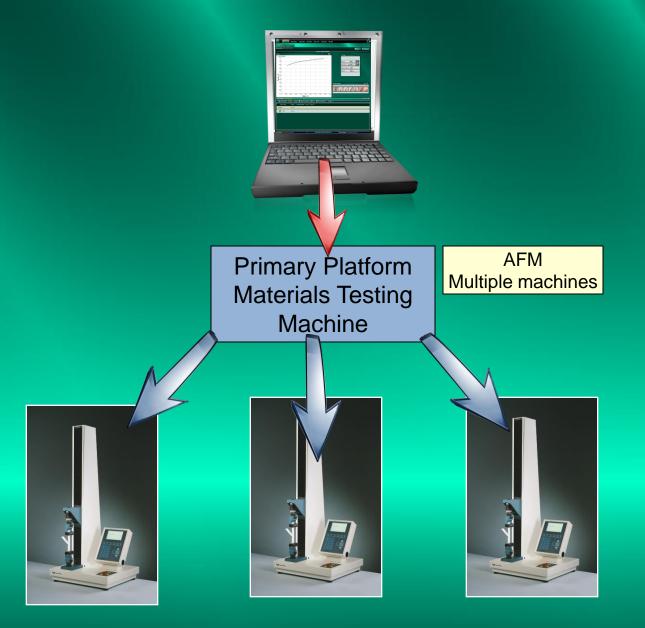
#### Additional Test Method Library sets

- i) Metals \$200
- ii) Plastics \$200

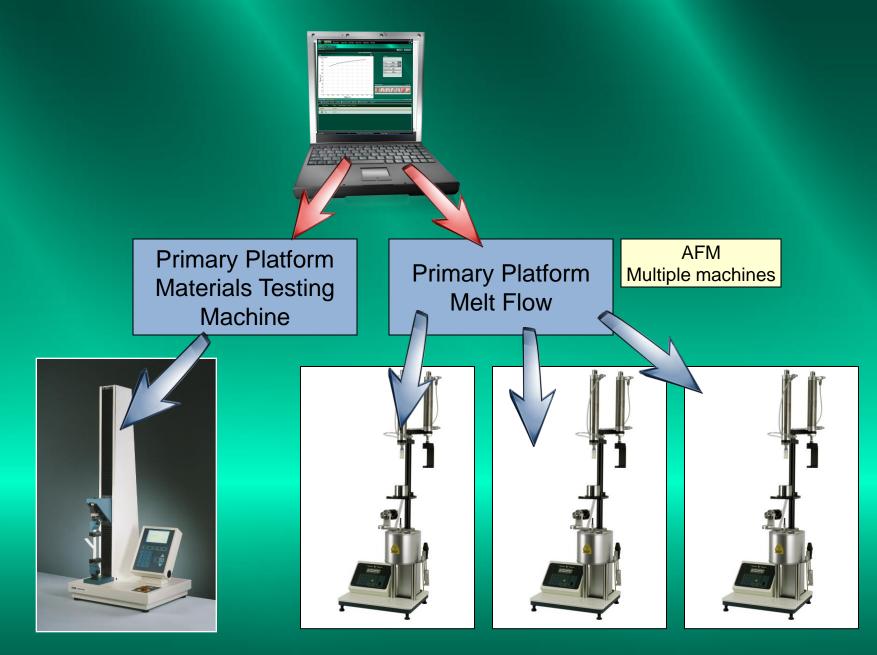
selected\specified on order

- iii) Textiles \$200
- iv) Other additional e.g. Medical, Timber, Rubber, Packaging etc \$ 200


### Flexibility in connection options



### Flexibility in connection options



### Flexibility in connection options

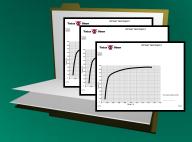


# Hardware requirements

## Summary Feature\Benefits



**4 clicks** to TEST & REPORT



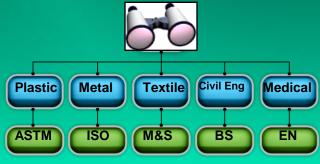
Wysiwig report editor and custom formatting



System Fit Consolidated test reports



On line support TO Help Desk



Searchable test method library



Full network & Lims compatibility



Wizards and Tutorials for quick understanding

### Coming Soon

- Plan for CFR-21 compliance

- Key language capability Chinese, Korea, French, German, Spanish, Portuguese, Thai, Russian and more
- Upgrade existing Navigator, QMat, MI, Impact customers (including obsolete Controllers M series, 290, 398, MI993, Impact 927, HDT 290,398)

- Universal units change













Traditional "Up the ladder" selling model approach, Technology and price hand in hand WEAKNESS – User may want one function at top of ladder so must pay for all functions at that level. TO's selling model is Horizontal

Bluehill has the old Instron Series IX program in the back with a .net front end\user interface WEAKNESS – Functionality and network capability limited

Instron retain and still actively promote Series IX due to WEAKNESS – in Bluehill functionality, price issues and compatibility with existing users tests and data

Presentation, user interface WEAKNESS – Already dated, white screen not Web 2.0 look & feel



### Produzierende Unternehmen Manufacturing Companies

Zwick GmbH & Co. August-Nagel-Straße 11 D-38078 Uim Tel. (0) 7305-100 Fax(0) 7305-10200 http://www.zwick.de eMai: inicitzwick.de	Hotline-Service Uim soft- Tel. (0) 7305-10225 ware: Fax (0) 7305-10432 Hard- Tel. (0) 7305-10344 ware: Fax (0) 7305-10401	Roell Amsler Prüfmaschinen GmbH & Co. KG Zappelinstraße 12 D-78244 Gottmadingen Tel. (0) 7731-7805-0 Fax (0) 7731-7805-0 Fax (0) 7731-7805-0 eMai: infogamsler.com eMai: infogamsler.com	Toni Technik Baustoffpröføysteme GmbH Gustav-Meyer-Allee 25 D-13355 Berlin Tel. (0) 30-48 40 39 22/23 Fax (0) 30-48 40 39 22 http://www.tonilechnik.com eMail: infoglonilechnik.com
Vertriebs- u. Servicege	esellschaften Europa	Sales and service org	anisations in Europe
Austria TIWEMA A-2512 Oeynhausen TeL (A) 22528 1403-8 1864 Fax (A) 225249707	France Zwick France S.a.r.I. F-95971 Roissy Tel. (F) 01-48632140 Fex (F) 01-48638431	Netherlands Zwick GmbH & Co. Verksufsbüro Venio NL-5928 PR Venio Tel. (NL) 773-824150 Fax (NL) 773-824150	Spain Rego & CIA, S.A. E-08015 Barcelona Tel. (E) 934010260 Fax (E) 934010296
Bedgium Zwick Unitest BVBA-SPRL B-1500 Halle TeL (B) 2-3561311 Fax (B) 2-3603153	Great Britain Zwick Testing Machines Ltd. Leominster Herefordshire HR8 OOH Tel. (GB) 15 68-6152 01 Fax (GB) 15 68-61 29 26	Norway A/S G, Hartmann N-0101 Osto 1 Tel. (N) 2265 1032 Fax (N) 2265 2032	Sweden PLD Instrument AB Bergman & Bewing Lab S - 19427 Upplands Väsby Tel. (S) 8 - 59098800 Fax (S) 8 - 59098899
Conf. Russian States Zwick Büro Moskau GUS-113035 Moskau Tel. (GUS) 095-9515800/70 Fax (GUS) 095-9532349 Czech Rep. und Slovakia	Greece Apostolos Avionitis GR-16232 Byronas/Athen Tel. (GR) 01-7641582 Fax (GR) 01-7669976	Poland Zwick Polska & Service PL-90959 Lodz 2 Tel. (PL) 0 42-6 332899 Fax (PL) 0 42-6 3328934	Switzerland Zwick GmbH & Co. D-89079 Ulm Tel. (D) 7305-100 Fax (D) 7305-10200
Prüftechnik Bmo CR-63800 Brno Tel. (C2) 5-45 22 22 73 Fax (C2) 5-45 22 25 22 Denmark	Hungary Senselektro Szolgaltato H - 1064 Budapest Tel. (H) 1 - 3 42 79 82 Fex (H) 1 - 2 84 81 80	Portugal IZASA.S.A. P-4400 Vila Nova de Gaia Tel. (P) 2377-1580 Fax (P) 2371-1771	Amsler Prüfsysteme Schweiz AG** CH-8413 Neflenbach Tel. (CH) 52-3154081 Fax (CH) 52-3153395
Eriumer & Nybro ApS DK-4100 Ringsted Tel. (DK) 57 6008 11 Fax (DK) 57 6008 01 Finland	Italy TE.M.A. I-16152 Genova Tel. () 10-651 1169 Fax () 10-651 1166	Romania ROM-Inter-Trading RO- Bucuresti Tel. (RO) 13 1371 42 Fax (RO) 13 1371 42	Turkey Kutiu Ltd. TR-34740 Bakirköy – Istanbul Tel. (TR) 212-5706464 Fax (TR) 212-5838351
Fillendo O' Teréskonttori FIN-00211 Helsinki Tel. (FIN) 9815471 Fax (FIN) 9874954	Latvia, Estonia, Lithuania Isometrija SIA LV-1048 Riga Tel. (LV) 7614427 Fex (LV 7615140	Siovanian Zebert d. o. o. SLO-61000 Ljubijana Tel. (SLO) 3866-1 45 4237 Fax (SLO) 3866-1 31 8261 Fax (SLO) 3866-1 33 8388	**für Tochterunternehmen **för subsidiaries
Vertriebsgesellschafte	en Übersee Oversea	s subsidiaries and repre	esentatives
Algeria Technocid 23220 Annaba Tel ++ 213 887 2836 Fax ++ 213 887 2836	Iran Behzadkar Co. Ltd. Tehran Tel. ++ 98 21 880 1720 Fex ++ 98 21 880 1602	Singapore GT Instruments (S) Pte. Ltd. Singapore 119982 Tel. ++ 65 273 2001 Fax ++ 65 273 1109	Taiwan All-Winning Corporation Taipei Tel. ++ 886 22 776 6836 Fax ++ 886 22 776 9719
Australia TestEquip 2000 Pty Ltd. Vic. Australia 3029 Tel. ++ 61 3 9748 8547 Fax ++ 61 3 9748 8086	Israel Globus Technical Equipment Ltd. Tel Aviv 61 140 Tel. ++ 972 3 695 0337	Singapore Zwick Asia Pte Ltd. Singapore 609916 Tel. ++ 65 899 5010 Fax ++ 65 899 5014	Thailand Silhiporn Associates Co., Ltd Bangkok 10700 Tel. ++ 662 433 8331 Fax ++ 662 433 1679
China Zwick (HK) Limited Kowtoon, Hong Kong Tel. ++ 852 2745 3930 Fax ++ 852 2307 2711	Fax ++ 972 3 695 7038 Korea Zwick Korea – Sales Office MTM Cor. 135-090 Secul	South Africa Wirsam Scientific & Precision Equipment (Pty) Ltd. 2006 Johannesburg Tel. ++ 27 11 482 1060	U.S.A. Zwick USA LP Kennesaw, Atlanta, GA 30144 Tel. ++ 1 770 420 6555 Fax ++ 1 770 420 6333
Egypt Sadex Technical Consultancy&Agencies 21411 Alexandria TeL ++ 20 3 587 4538 Fax ++ 20 3 587 4538	Tel. ++ 82 2 554 5903 Fax ++ 82 5 557 6739 Korea Zwick Korea – Service Centre 135-080 Seoul	Fax ++ 27 11 726 6094	
India	Tel. ++ 82 2 554 5904 Fax ++ 82 2 558 9932 Malaysia		
Zwick India Adyar Madras – 600 020 (Chennai) TeL ++ 91 44 442 1943 Fax ++ 91 44 491 5767	Blo-Focus Saintifik Sdn. Bhd. 46150 Petaling Jaya Selandor Dural Ehsan		

Produkte in allgemeiner Form. Sie stellen keine Eigenschaftszusicherungen im Sinne des § 459, Abs. 2, BGB dar und begründen keine Haftung. We reserve the right to make changes. All information describes our products in a general way. They do not represent a guarantee of characteristics as meant by § 459, par. 2, BGB (Federal German Law) and therefore give no reason for liability.



### testXpert® the first test software to think as it works



Click on docs to open PDF





Test Expert II – good product, good application coverage WEAKNESS – Complex setting up new methods for users especially those in QC\QA. To many steps and boxes to tick. Weak template function.

Test Expert II – Basic pull and bang package is included in machine\frame price. WEAKNESS – Pricing structure causes price to ramp up significantly in particular for more complex tests e.g. multiple machines, multiple device inputs etc.

Data base of methods WEAKNESS – Appears weak, lacks depth in methods. Additional method price \$975



Quality management of data subcontracted to Schatz. WEAKNESS – Not part of the Zwick programming team, support not through Zwick and expensive

FDA 21 CFR Part 11 compliant WEAKNESS – Lack of Customers specifically US medical specifiers FDA approved prefer\select TO systems and technology







Test Expert II – Multi gauge length capability

WEAKNESS – Requires separate test method for each diameter rebar i.e. gauge length, cannot use the one routine and change gauge lengths.





Click on docs to open PDF



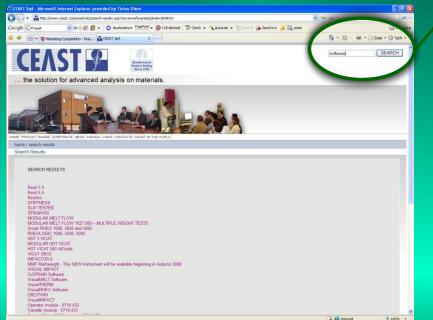






### 

Today software is key, it is how a user primarily judges key parameters "Ease of use, Product Competency, fit for purpose" hardware functionality is implicit WEAKNESS – Search software on Ceast site- nothing found just lists all products i.e. the emphasis and market understanding is lacking



Search software result a hardware product list

Part of the Instron group WEAKNESS – Integration with Bluehill, technical support from Italy in Italian?

Shimadzu - Trapezium2

Page 1 of 4

Home

### SHIMADZU North America

Products

### Information Service/Support Products Home - testing Home

Testing Measu Links: Testing/Measurement Index

Maintenance Maintenance Plus

### Thermal Analysis

TMA-60 NEW ! DTG-60 DSC-60 DSC-50/50Q DTA-50 TGA-50/50H. 51/51H TMA-50/50H TA-60WS Sample Cells

### Universal Testing Autograph/Teslers

terminology (.pdf) UH Series AG-I AG-IS AGS-J Trapezium Software EZGraph EZTest

### Particle Size

LATS-1 SALD-7001 SALD-301V SALD-201V SALD-3001 SALD-2001 SA-CP3 WingSALD

### Capillary/Flow

Testers CFT-500D/100D SMV-300

MCT-W **DVT Series** HSV-30/30T HMV-2 LIMV-M

### Trapezium2

Software linked with the test machine in higher order

### FAQs Product Search Sign up for E-New

News 🗆

Additional

Trapezium2

Information

Request Literature

On-Line Marketplace

 Shimadzu Service ? 🐔 Interested in

this product ? Contact local rep

Print this Page

### Download a Trapezium training video

The Windows®-based TRAPEZIUM2 software allows various testing operations from simple test control to complicated control patterns created by the user. With its visual wizard settings and the industry's first operation navigation system, data obtained from the test can be processed based on various standards.

Flexible operations such as re-testing and re-analysis, as well as many advanced functions, such as network transmission of measurement data and screen customization, intelligently navigate various strength tests. Japanese, English, Spanish, Chinese (both simplified and traditional) versions available. (Other languages available upon request.)

### Navigation

The Navigation Bar selectively displays functions needed for the current operation. Continuous tests can be efficiently carried out by simply pressing the large huttons.

### Hardness Testing

DUH-W201/201S

Efficient continuous testing begins in 3 steps Testing can be started in 3 steps after the software is booted up.

http://www.ssi.shimadzu.com/products/testing/newindex.cfm?product=trapezium2 10/02/2004

Select in hid Task · 12 im Miles. dama ( a China base) - 10-14-1 Miller Best, 22 Availables. A 1948 10.000 Aug. 41 (1871) N times N/mm3 Strate nere Strates Strat . 0.2965 152.132 152.1320 0.890fair-22 ю. Line J. Time 7405,010 Sector and 19 500 Spatisteen Robert -53 Stop 031 Pert 12 E-II (Artifued and Plaukrande head, from Streed, Stiller Streets LANS . 1 Acres - 100 Box, and in Francis 41.754 44112 10.002 38,640 44.761 14 11 at 10 M 15704 1010 46.43 101171 10,108 2.75 1.145 10.000 10111 6.61

### WEAKNESS – Old style not Web 2.0, not fully scalable windows

### WEAKNESS – No polymer analysis capability beyond Tension and flex

Click on docs to open PDF



Training 🗖

## Launch Plan

- Catalogue available
- TO web site update
- Editorial
- On TO price list
- First customer

early March 09 early March 09 early March 09 Completed Dunlop rubber puncture test US successfully installed and working Jan 09

 Horizon available for existing Customers

**July 2009** 

Navigator & Qmat will be available until end of 2009

